HALL OF FISHES

FIND THESE ORGANISMS IN THE AQUARIUM!

SEA ANEMONES

FUN FACT: These are animals, not plants! You can touch one on Tide Pool Plaza.

GIANT PACIFIC OCTOPUS




How many arms can you count on the octopus?

MOON JELLIES



Can you move like a jelly?
Watch to see how they swim.

GARIBALDI



Find the bright orange fish!

Do you see any with blue spots?


These ones are the babies!

GIANT KELP



How many pieces of kelp can you count in the Kelp Forest? Kelp is a home for many types of animals.

SHEEPHEAD



This fish has a big stripe down the middle.
What color is it?

SHARKS




How many sharks can you count in the Kelp Exhibit?

LOGGERHEAD SEA TURTLE



Our sea turtle was rescued from New Jersey. Even though her back flippers can't move, she can still swim great!

ORANGE CLOWNFISH



Can you find Nemo?

FUN FACT: The orange clownfish is only one of 30 types of clownfish!

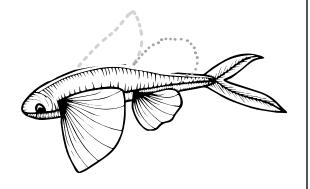
ODDITIES: HIDDEN HEROES OF THE SCRIPPS COLLECTION

Did you know animals have superpowers? They have special body parts that help them survive.

FIND THE ANIMAL IN THE EXHIBIT AND DRAW IN THE MISSING ANIMAL SUPERPOWER!

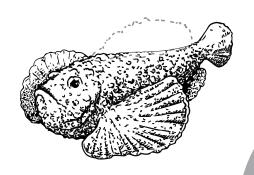
FLYING FISH

Superpower: Large, Fast Fins



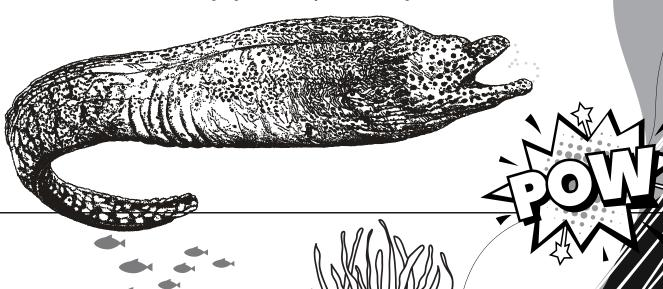
STONEFISH

Superpower: Spines on their back with venom




SLENDERJAW MORAY EEL

Superpower: Two jaws with sharp teeth!




SHARK SHORES, SEADRAGONS & SEAHORSES



Did you know that sharks, rays, seadragons, and seahorses are all fish? One thing fish have in common is they all have fins!

CIRCLE ALL THE FINS ON EACH ANIMAL.



HOW DO THE FINS HELP EACH ANIMAL? CIRCLE THE ANSWER.

Shark fins help them swim through the **water/sand**.


Ray fins are flat and help them rest in the water/sand

Seahorse fins help them **swim/rest**.

Their tails wrap around coral and seaweed so they can swim/rest

Seadragon fins help them blend in with seaweed/rocks.

BEYSTER FAMILY LITTLE BLUE PENGUINS



PICK A PENGUIN TO OBSERVE.

Write its band color(s) here:

WATCH YOUR PENGUIN FOR 10 SECONDS.

What behavior was your penguin doing? Circle one:

Swimming

Walking

Standing

Laying

Calling (Making Noise) Other: ____

FILL IN THE SENTENCE BELOW USING THE BODY PART WORD BANK AND THE BEHAVIOR YOU OBSERVED:

Penguins use their		
	(body part)	
when they are		
,	(behavior)	

VISIT THE RESEARCH STATION AND ASK THE NATURALIST ABOUT THE PENGUIN BEHAVIORS YOU OBSERVED AND ANY PENGUIN QUESTIONS YOU HAVE!

BODY PART WORD BANK:

Feet

Flippers

Beak

Eyes Back

Head


Legs

Feathers

Stomach

BEHAVIOR WORD BANK:

Swimming Walking Standing Laying Calling



Birch Aquarium at Scripps | Grades K-2